LABOUR MARKET STATISTICS

Labour market issues such as employment, unemployment, quality of work, productivity, earnings and labour costs are at the heart of EU social and political debate. The Lisbon strategy - relaunched in 2005 - clearly focuses on growth and jobs. The implementation of the European Employment Strategy (EES), which is a key component of the Lisbon process, requires analytical support to help assess and monitor labour market developments.

In order to meet the requirements for reliable statistics on labour market developments Eurostat offers harmonised data on various aspects of the labour market.

Employment and unemployment - the largest collection of harmonised data on the labour market is the European Union Labour Force Survey (EU-LFS), an indispensable tool for the description and analysis of labour market developments. The EU-LFS provides a wealth of information on employment and unemployment, working time (full-time or part-time work), and type of employment contracts (temporary or permanent contracts). The survey covers all persons in private households aged 15 years or older; information can be broken down by numerous characteristics of the individual, such as age, gender, educational attainment, occupation, or economic activity of the employer. The EU-LFS is the largest household sample survey in the European Union. It covers more than 100 variables on an annual basis; many of them are also available quarterly. In addition, monthly information pertaining to unemployment rates is derived through combining EU-LFS data with other sources. Each year, the core EU-LFS is supplemented by so-called ad-hoc modules covering specific topics, e.g. the employment of disabled people, lifelong learning, reconciliation between work and family life, or the transition into retirement.

Job vacancies – these statistics cover the demand side of the labour market; data are available on a quarterly and an annual basis for the number of job vacancies, the number of occupied jobs and job vacancy rates for different economic activities.

Labour costs and earnings - monetary information on the labour market relates, in particular, to labour costs and earnings. Statistics on labour costs provide a comprehensive and detailed picture of the level, structure and short-term development of labour costs across economic activities. Data are available with different periodicities: quarterly, annually and - for the very detailed labour costs surveys - every four years. At the centre of earnings statistics is the four-yearly structure of earnings survey. This enterprise survey provides detailed data on the level and structure of employee remuneration and allows for comprehensive analyses. Statistics on earnings also cover annual gross and net earnings, as well as information relating to minimum wages and gender pay gaps. All statistics are based on a harmonised set of definitions.

Labour market policies - annual information on labour market interventions is available through the labour market policy (LMP) database, which is based on information from administrative sources relating to public expenditure associated with LMP interventions and to participants in these interventions.

WEBSITE

The website is organised according to nine themes: this leaflet presents labour market statistics that are found within the population and social conditions theme.

Eurostat provides users with free access to all of its databases, as well as PDF versions of its publications. To discover more, open a web browser and go to the Eurostat homepage at:

From the Eurostat homepage, statistical Themes may be accessed from the left-hand menu. Click on the link to

Population and social conditions in order to access information on:

- (Latest) new(s)
- Tables
- Data
- Methodology Publications

Constraint of the second	
Control of a c	
Control Control Control Control Control Control Control	
Ale	al bud who
Amount Sector Sector Sector Sector Sector Sect	Englan (an)
Name Participation Participation Name Impact of participation Impact of participation Impact of participation Name Impact of participation Impact of participation Impact of participation Name Impact of participation Impact of participation Impact of participation Name Impact of participation Impact of participation Impact of participation Name Impact of participation Impact of participation Impact of participation Name Impact of participation Impact of participation Impact of participation Name Impact of participation Impact of participation Impact of participation Name Impact of participation Impact of participation Impact of participation Name Impact of participation Impact of participation Impact of participation Name Impact of participation Impact of participation Impact of participation Name Impact of participation Impact of participation Impact of participation Name Impact of participation Impact of participation Impact of participation Name Impact of participation Impact of participation Impact of participation Name Impact of participation Impact of parti	-
An Ale and a set of a	
Alter Alege Alte	
Market of the second	
Name Observation Observation Observation Observation Image:	
Set Set in the	
State State State State State State State State	FREE PROPERTY.
Zene State Marchardta Marchardta Marchardta Zene State Marchar	(Band)
Sector	
Name and the set of the set	-
Amountain and a second	a fama
monthly and a set of the set	The publication in which the
Marchardten Martine Annuel Construction of the Annuel Construc	native set and
Name Control C	to the evaluation
Terminantian Construction Terminantian Constructin Constructin Construction Terminantin Construct	state all.
Terrer and the second s	
And a characterization The second s	
Text Mice March Mice Mice Mice Mice Mice Mice Mice Mice	
Data Description Descriprescription Description	
Inset Single Team of the Single Singl	
Rear Subject of the second sec	
Entropy: Studioral attention? In disc the Entropy attention in source attention in source and the balance on a proving angention of our specific regions of their equations attention atte	
Mar.	

Dedicated sections regrouping information relating to labour market statistics are currently in preparation and will appear at the top of the page.

R POPULATION AND SOCIAL CONDITIONS Support and the lang barring

> More detailed statistics and larger volumes of data can be downloaded through open tables, with the help of Eurostat's data extraction utility. Advanced query functions are available to those who register on the website - allowing downloads in a variety of file formats (text, HTML, Excel, etc.). Data are presented in multidimensional tables, with total flexibility to preselect and extract

data. To access these tables, click on the tab for Data, select Labour market and then browse through the data tree and its submenus to choose a particular table

pre-defined table icon

For additional information on metadata or methodology, click on the Methodology tab and then select Labour market, after which an extensive list of links is provided:

- Employment and unemployment (Labour Force Survey)
- Job vacancy statistics
- Earnings
- Labour costs
- Labour market policy
- Industrial disputes
- Labour market structural indicators

Press releases (headline figures)

A selection of key indicators on the labour market are found under the tab for Tables - by selecting Labour market under the heading Long-term indicators. Expand/collapse the data tree by using the +/- icons. Select the information required by clicking on the table, graph, map icon *we* or the

US nen indiators

at he make

Gross earnings - Annuel data 🗊

A constant of the rest of the second of the

Anticipants on labour market policies

UtS series - Detailed quarterly survey results (from 1996)

2 bó vecency atelatica, queterly deta 🗍 0 2 bó vecency statistica, annual deta 🗍 0 annungt 🗐

Data in focus

3rd quarter 2007 data (issue number 4/2008)

Statistics in focus

People outside the labour force: the downward trend continues (issue number 122/2007)

The flexibility of working time arrangements for women and men (issue number 96/2007)

RAPID RELEASES

News releases monthly unemployment

News releases quarterly labour cost index

News releases employment growth

For more information on the specific timing of these press releases, please refer to the release calendar, directly accessible from the Eurostat homepage or via this link: http://epp.eurostat.ec.europa.eu/pls/portal/url/page/ PGP RELEASE/PGE DS RELEASE

Labour market latest trends -

European Union Labour Force Survey — annual results 2006 (issue number 10/2007)

Men and women employed on fixed-term contracts involuntarily (issue number 98/2007)

Minimum wages 2007 — variations from 92 to 1 570 euro gross per month (issue number 71/2007)

Men and women participating in Labour Market Policies, 2004 (issue number 66/2007)

KEY PUBLICATIONS

General for Employment, Social Affairs and

Format: paper, PDF Language versions: EN only Catalogue number: KE-AH-07-001-EN-C ISBN: 978-92-79-06669-6 ISSN: 1016-5444





Union 2005-2006 (Directorate-Affairs and Equal Opportunities, Format: paper, PDF

Language versions: EN only Catalogue number: KE-AG-06-001 ISBN: 92-79-03139-2 ISSN: 1681-1658

Format: paper, PDF Language versions: EN only Catalogue number: KS-DO-07-001-EN-N ISBN: 978-92-79-06543-9 ISSN: 1725-602X



Labour market polic

Labour market statistics may also be found in a range of *horizontal publications produced by Eurostat, such as:*

Europe in figures – Eurostat yearbook Regions: statistical yearbook Key figures on Europe – statistical pocketbook Living conditions in Europe – statistical pocketbook

METHODOLOGICAL PUBLICATIONS

Labour force survey in the EU, Candidate and EFTA Countries - main characteristics of the national surveys (released annually)

Quality report of the European Union Labour Force Survey (released annually)

Labour market policy database - Methodology - Revision of June 2006



Labour market statistics

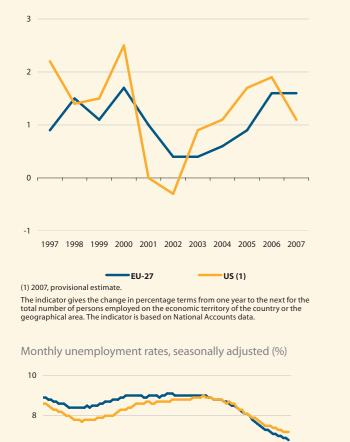






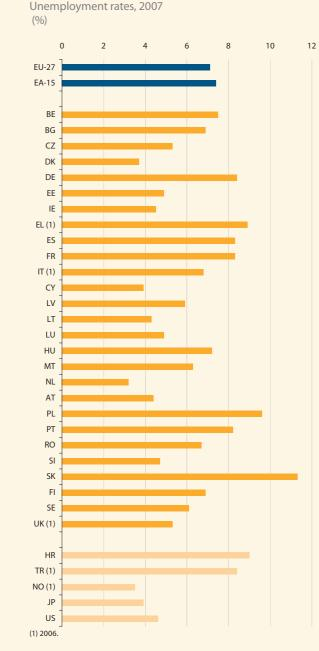


Annual employment growth (% change compared with previous year)





Unemployment rates represent unemployed persons as a percentage of the labour force. The labour force is the total number of people employed and unemployed. Unemployed persons comprise persons aged 15 to 74 who were: a) without work, b) currently available for work, c) actively seeking work.

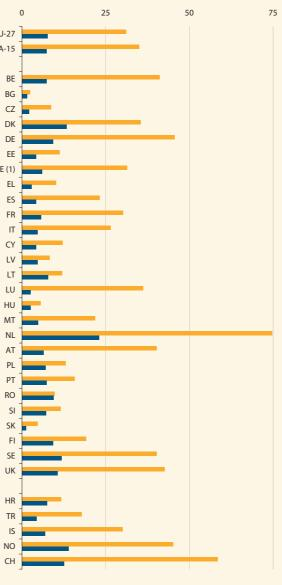


Employment rates by gender, 2006 (%)

(% of those employed)

	Female	Male
EU-27	57.3	71.6
EA-15	56.8	72.7
BE	54.0	67.9
BG	54.6	62.8
CZ	56.8	73.7
DK	73.4	81.2
DE	62.2	72.8
EE	65.3	71.0
IE	59.3	77.7
EL	47.4	74.6
ES	53.2	76.1
FR	58.8	69.0
IT	46.3	70.5
СҮ	60.3	79.4
LV	62.4	70.4
LT	61.0	66.3
LU	54.6	72.6
HU	51.1	63.8
MT	34.9	74.5
NL	67.7	80.9
AT	63.5	76.9
PL	48.2	60.9
PT	62.0	73.9
RO	53.0	64.6
SI	61.8	71.1
SK	51.9	67.0
FI	67.3	71.4
SE	70.7	75.5
UK	65.8	77.3
HR	49.4	62.0
TR	23.9	68.1
IS	80.8	88.1
NO	72.2	78.4
СН	71.1	84.7
JP	58.8	81.0
US	66.1	78.1

The female/male employment rate is calculated by dividing the number of women/ men aged 15 to 64 in employment by the total female/male population of the same age group. The indicator is based on the EU Labour Force Survey. The survey covers the entire population living in private households and excludes those in collective households such as boarding houses, halls of residence and hospitals. The employed population consists of those persons who did any work for pay or profit, or were not working but had jobs from which they were temporarily absent.



(1) 2004.

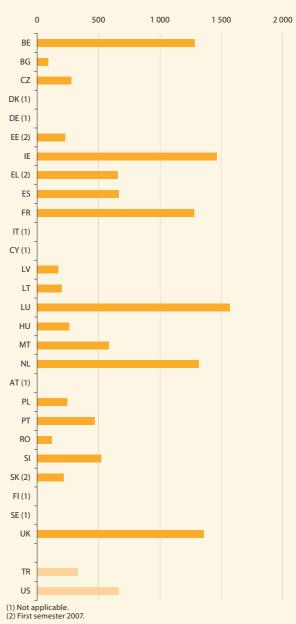
States and economic activities.

Persons employed part-time, 2006

Female Male

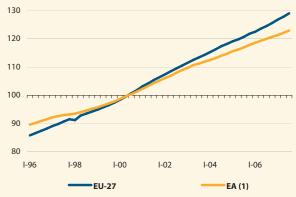
The distinction between full-time and part-time work is in most countries made on the basis of a spontaneous answer given by the respondent. Spontaneous self-classification of respondents is judged the best method to distinguish between part-time and full-time work, due to variations in working hours between Member

Minimum monthly wages, second semester 2007 (EUR/month)



Minimum wages are enforced by law and apply nationwide to the majority of full-time employees in each country. Minimum wages are gross amounts, that is, before the deduction of income tax and social security contributions. Such deductions vary from country to country. For most countries, the minimum wage is agreed in terms of a monthly rate. For some countries, the minimum wage is defined hourly or daily and the monthly value is estimated on the basis of the number of working hours/days. In Denmark, Germany, Italy, Cyprus, Austria, Finland and Sweden there was no national minimum wage in 2007.

Quarterly labour cost index, seasonally adjusted (2000=100)



(1) Euro area (EA-11 up to 2000, EA-12, 2001-2006, EA-13, 2007).

The quarterly labour cost index measures short-term trends in average hourly labour costs, defined as (total) labour costs (wages and other costs) divided by the corresponding number of hours worked in the quarter in question. The data are presented in the form of index numbers (current reference year: 2000). The index covers all market economic activities except agriculture, fisheries, forestry, education, health and social work and community, social and personal service activities (NACE Sections C-K).

Labour market policy expenditure on active measures, EU-27, 2005 (% of total) (1)



Total labour market policy expenditure on active measures refers to public expenditure on programmes targeted at unemployed, employed at risk and inactive persons who would like to enter the labour market. The coverage includes six categories of measures: training, job rotation/job sharing, employment incentives, supported employment and rehabilitation, direct job creation and start-up incentives.